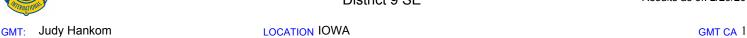


MONTHLY MEMBERSHIP PROGRESS REPORT

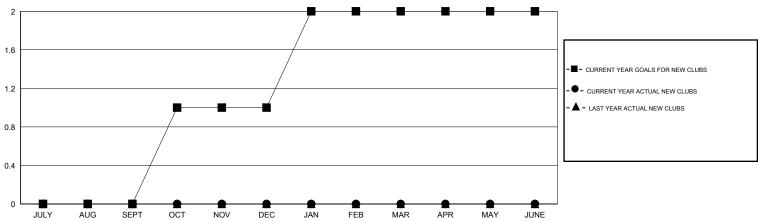
District 9 SE

Results as of: 2/29/2016

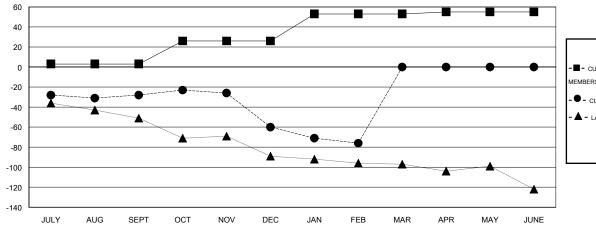


Clubs					Members				
RESULTS FOR 2015-2016					RESULTS FOR 2015-2016				
QUARTER	NEW CLUB GOAL	NEW CLUBS	DROPPED CLUBS	NET GAIN/LOSS	QUARTER	NEW MEMBER GOAL	CHARTER AND NEW MEMBERS ADDED	DROPPED MEMBERS	NET GAIN/LOSS
JULY/AUG/SEPT	0	0	0	0	JULY/AUG/SEPT	3	16	44	-28
OCT/NOV/DEC	1	0	1	-1	OCT/NOV/DEC	23	11	43	-32
JAN/FEB/MAR	1	0	1	-1	JAN/FEB/MAR	27	10	26	-16
APR/MAY/JUNE	0	0	0	0	APR/MAY/JUNE	2	0	0	0

GOALS AND ACTUAL NEW CLUBS CUMULATIVE







-■- CURRENT YEAR GOALS FOR NEW
MEMBERS

- ● - CURRENT YEAR ACTUAL MEMBERS
- ▲ - LAST YEAR ACTUAL MEMBERS

DROPPED CLUBS: 2	
DROPPED MEMBERS	
DECEASED	16
CLUB CANCELLED	9
OTHER	88
TOTAL	113

18 CLUBS OF 49 ADDED 1 OR MORE NEW MEMBERS	GENDER DISTRIB MALE FEMALE	UTION 844 (74.43%) 290 (25.57%)	
CLICK HERE FOR HEALTH ASSESSMENT DATA	FAMILY UNIT MEMBERS		228

HEAD OF HOUSEHOLD

NON-HEAD OF HOUSEHOLD

113

115